

25 YEARS 1997-2022

TENNESSEE GAS PIPELINE ANNUAL CUSTOMER MEETING

AUGUST 18, 2022 ASHEVILLE, NC









TODAY'S SCHEDULE



Thursday, August 18, 2022

12:00 PM Lunch Dining Room – at the Inn

Group A leaves Biltmore Estate	Attire – Casual
--------------------------------	-----------------

12:50 PM Load Trolleys Lobby

1:15 PM Axe Throwing Axeville Throwing Club

3:00 PM Load Trolleys

3:15 PM Brewery Green Man Brewery

4:30 PM Load Trolleys Return to the Inn

Group B stays on Biltmore Estate

1:00 PM Tour Biltmore House - Self Guided Tour

2:00 PM Wine Tasting Winery

6:00 PM Meet for Transport Trolley Transport from the Inn lobby

6:15 PM Reception Lioncrest Courtyard Attire - Dressy Casual

Attire - Casual

7:00 PM Dinner Lioncrest Veranda

DISCLOSURE



Forward-looking statements / non-GAAP financial measures / industry & market data

General – The information contained in this presentation does not purport to be all-inclusive or to contain all information that prospective investors may require. Prospective investors are encouraged to conduct their own analysis and review of information contained in this presentation as well as important additional information through the Securities and Exchange Commission's ("SEC") EDGAR system at www.sec.gov and on our website at www.kindermorgan.com.

Policies and Procedures –This presentation includes descriptions of our vision, mission and values and various policies, standards, procedures, processes, systems, programs, initiatives, assessments, technologies, practices, and similar measures related to our operations and compliance systems ("Policies and Procedures"). References to Policies and Procedures in this presentation do not represent guarantees or promises about their efficacy, or any assurance that such measures will apply in every case, as there may be exigent circumstances, factors, or considerations that may cause implementation of other measures or exceptions in specific instances.

Forward-Looking Statements – This presentation includes forward-looking statements within the meaning of the U.S. Private Securities Litigation Reform Act of 1995 and Section 21E of the Securities Exchange Act of 1934 ("Exchange Act"). Forward-looking statements include any statement that does not relate strictly to historical or current facts and include statements accompanied by or using words such as "anticipate," "believe," "intend," "plan," "projection," "forecast," "strategy," "outlook," "continue," "estimate," "expect," "may," "will," "shall," and "long-term". In particular, statements, express or implied, concerning future actions, conditions or events, including our Policies and Procedures and their efficacy, long term demand for our assets and services, energy-transition related opportunities, including opportunities related to alternative energy sources, future operating results or the ability to generate revenues, income or cash flow or to pay dividends are forward-looking statements. Forward-looking statements are not guarantees of performance. They involve risks, uncertainties and assumptions. There is no assurance that any of the actions, events or results of the forward-looking statements will occur, or if any of them do, what impact they will have on our results of operations or financial condition. Because of these uncertainties, you are cautioned not to put undue reliance on any forward-looking statement. We disclaim any obligation, other than as required by applicable law, to publicly update or revise any of our forward-looking statements to reflect future events or developments.

Future actions, conditions or events and future results of operations may differ materially from those expressed in these forward-looking statements. Many of the factors that will determine these results are beyond our ability to control or predict. These statements are necessarily based upon various assumptions involving judgments with respect to the future, including, among others; commodity prices, including prices for Renewable Identification Numbers under the U.S. Environmental Protection Agency's Renewable Fuel Standard Program; the timing and extent of changes in the supply of and demand for the products we transport and handle; national, international, regional and local economic, competitive, political and regulatory conditions and developments; the timing and success of business development efforts; the timing, cost, and success of expansion projects; technological developments; the condition of capital and credit markets; inflation rates; interest rates; the political and economic stability of oil-producing nations; energy markets; federal, state or local income tax legislation; weather conditions; environmental conditions; business, regulatory and legal decisions; terrorism; cyber-attacks; and other uncertainties. Important factors that could cause actual results to differ materially from those expressed in or implied by forward-looking statements include risks and uncertainties described in this presentation and in our Annual Report on Form 10-K for the year ended December 31, 2021 and our subsequent reports filed with the SEC (under the headings "Risk Factors," "Information Regarding Forward-Looking Statements" and elsewhere). These reports are available through the SEC's EDGAR system at www.sec.gov and on our website at www.kindermorgan.com.

GAAP – Unless otherwise stated, all historical and estimated future financial and other information included in this presentation have been prepared in accordance with generally accepted accounting principles in the United States ("GAAP").

Non-GAAP – In addition to using financial measures prescribed by GAAP, we use non-generally accepted accounting principles ("non-GAAP") financial measures in this presentation. Descriptions of our non-GAAP financial measures, as well as reconciliations of historical non-GAAP financial measures to their most directly comparable GAAP measures, can be found in this presentation under "Non-GAAP Financial Measures and Reconciliations". These non-GAAP financial measures do not have any standardized meaning under GAAP and may not be comparable to similarly titled measures presented by other issuers. As such, they should not be considered as alternatives to GAAP financial measures.

Industry and Market Data – Certain data included in this presentation has been derived from a variety of sources, including independent industry publications, government publications and other published independent sources. Although we believe that such third-party sources are reliable, we have not independently verified, and take no responsibility for, the accuracy or completeness of such data.



Delivering Energy to Improve Lives

25 YEARS 1997-2022

BUSINESS UPDATE

KIMBERLY WATSON PRESIDENT – GAS PIPELINES

LEADER IN NORTH AMERICAN ENERGY INFRASTRUCTURE



Energy infrastructure, especially natural gas pipelines & storage, has a decades-long time horizon

Largest natural gas transmission network

- ~71,000 miles of natural gas pipelines
- 700 bcf of working storage capacity
- ~1,200 miles of natural gas liquids pipelines

Largest independent transporter of refined products

- Transport ~1.7 mmbbld of refined products
- ~6,800 miles of refined products pipelines
- ~2,700 miles of crude pipelines

Largest independent terminal operator

141 terminals & 16 Jones Act vessels

Largest CO₂ transport capacity of ~1.5 bcfd

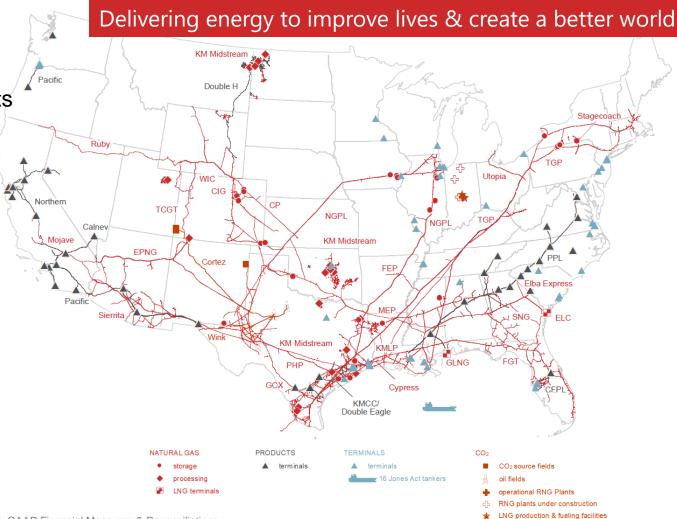
~1,500 miles of CO₂ pipelines

4 bcf^(a) of RNG production capacity by early 2023

BUSINESS MIX



Move ~40% of U.S. natural gas consumption & exports



Note: Volumes per 2022 budget. Business mix based on 2022 budgeted Adjusted Segment EBDA. See Non-GAAP Financial Measures & Reconciliations.
a) Annual capacity at KM share. 50% interest in Indy HBTU. 3 facilities in development are 100% owned.

STRATEGY



Maximize the value of our assets on behalf of shareholders

Stable, fee-based assets

Core energy infrastructure

Safe & efficient operator

Multi-year contracts

~94% take-or-pay, hedged, & feebased cash flows^(a)

Invest in a low carbon future

Established Energy Transition Ventures Group

\$1.7 billion backlog with >65% allocated to low carbon investments

Investing in natural gas, RNG, and liquid biofuels infrastructure at attractive returns

Financial flexibility

4.3x 2022B expected YE Net Debt / Adjusted EBITDA

Long-term target remains around 4.5x

Low cost of capital

Mid-BBB credit ratings

Ample liquidity

Reduced net debt by over \$11 billion since 1Q 2015

Disciplined capital allocation

Conservative assumptions

High return thresholds

Self-funding 100% of capex & dividends for last six years

Enhance shareholder value

Maintain strong balance sheet

Attractive investments

Dividend growth

Share repurchases

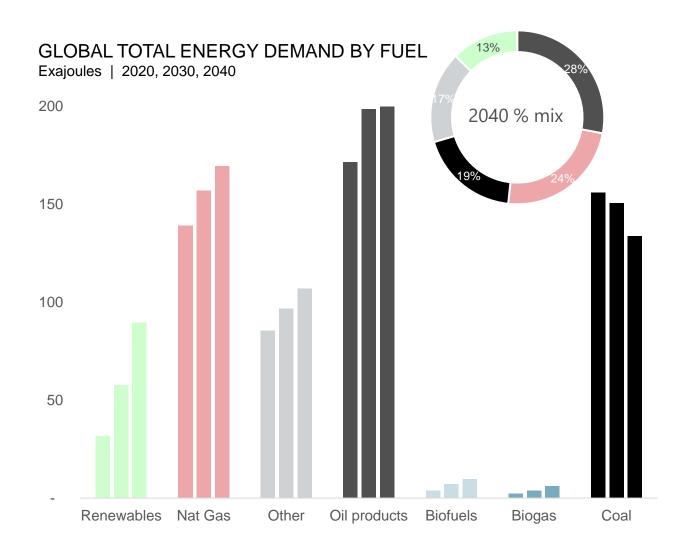


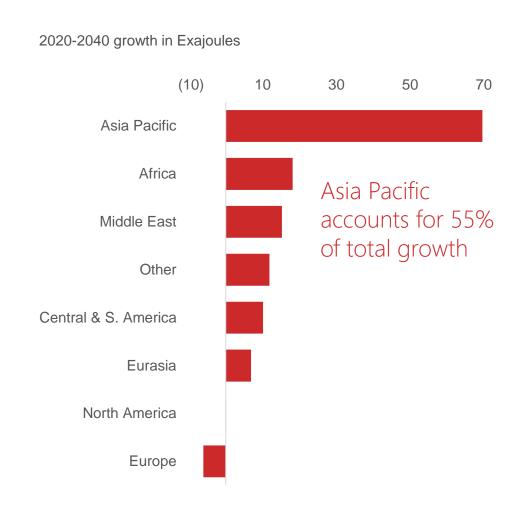
Natural gas storage wellhead, Houston, Texas

ALL ENERGY SOURCES REQUIRED TO MEET DEMAND OUTLOOK



Total energy demand expected to grow >20%





ESG STRATEGY



Provide energy services in a safe, efficient, and environmentally responsible manner for the benefit of people, communities, and businesses

environmental

Invest in low carbon future

- Grow natural gas business
- Invest in renewable fuels
- Leverage CCUS expertise & capabilities
- Energy Transition Ventures Group explores opportunities beyond our core business

Minimize environmental impact from our operations

- Reduce emissions
- Restore & protect biodiversity
- Safety-focused culture

social

Build & maintain relationships with stakeholders where we operate

Foster a diverse, inclusive, and respectful workplace

Support employee career development

Expect employees & representatives to adhere to our Code of Business Conduct and Ethics and Supplier Code of Conduct

governance

Risks & opportunities are continually monitored and communicated to leadership

Board evaluates long-term business strategy for resilience & adaptability

Board committees include EHS (including ESG), Audit, Compensation, and Nominating & Governance

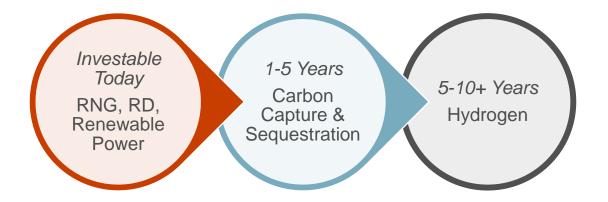
Management and employee compensation tied to ESG performance



ENERGY TRANSITION VENTURES (ETV) GROUP



The group is evaluating commercial opportunities emerging from the low-carbon energy transition



Opportunities for ETV group are outside of our existing asset base

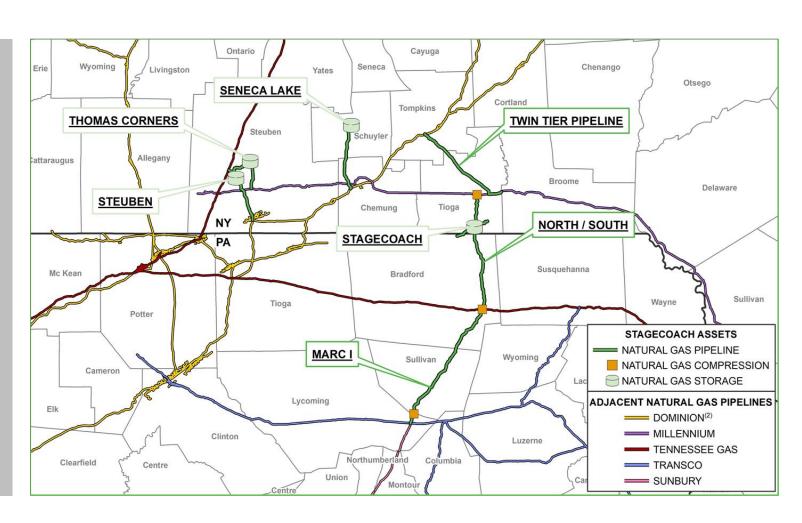
Business segments will continue to pursue their own energy transition opportunities on existing assets

Most attractive opportunities likely to be synergistic with our existing infrastructure and expertise

Projects will have to compete for capital Remain disciplined and focused on attractive returns exceeding cost of capital

Acquired RNG developer Kinetrex Energy in 3Q 2021

- Acquisition completed July 2021
- Converted to DART April 2022
- Offers Tennessee customers additional storage options
- Allows for shipper balancing options within the Marcellus fairway that were previously unavailable



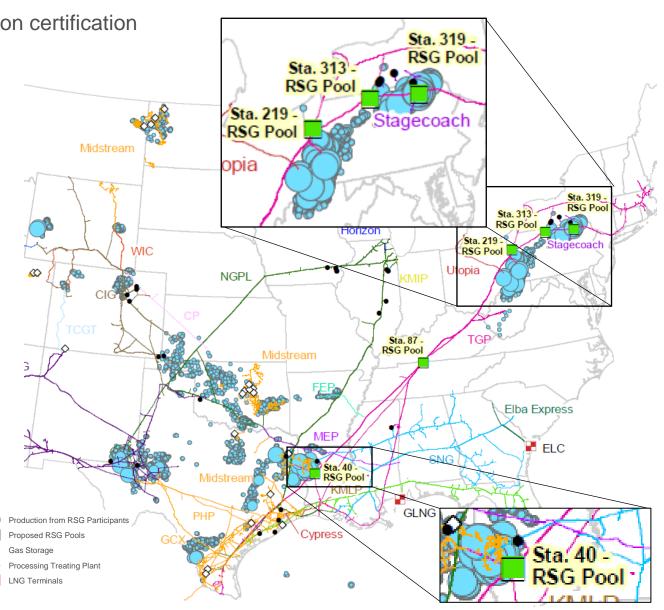
NEW RSG POOLING SERVICE ON TGP



RSG may trade at a premium due to low emissions production certification

- New RSG pooling service encourages certified producers to move their gas on TGP
- Working with ICE to establish trading hubs at 5 pooling points
- Only gas meeting certain criteria can be aggregated at these 5 pooling points
 - Certification from a qualified third party, i.e. Trustwell and MIQ with acceptable rating levels
 - Methane emissions intensity level <= 0.2%</p>
- Allows end-users such as LNG facilities, LDCs and power generators to purchase low methane intensity gas & have it transported on a ONE Future pipeline
- As the RSG market grows, pooling may expand to our other interstate pipelines & supply growth on our systems may increase value of transport

Utilities are supportive





Delivering Energy to Improve Lives

25 YEARS 1997-2022

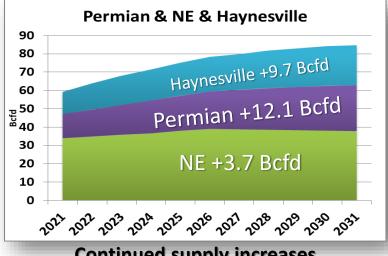
FUNDAMENTAL UPDATE

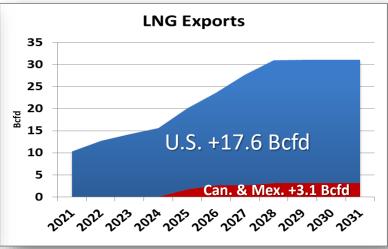
MARK WILSON DIRECTOR – ASSET OPTIMIZATION

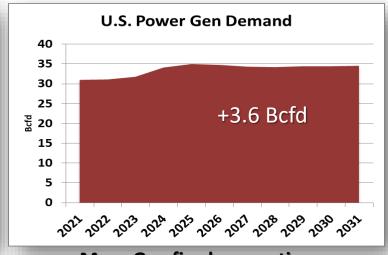
KEY TRENDS

Source: ICF International and Kinder Morgan Analysis





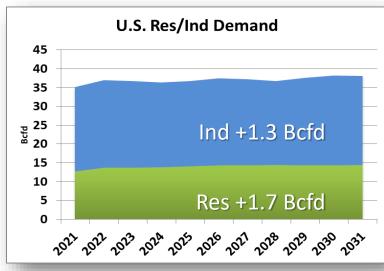


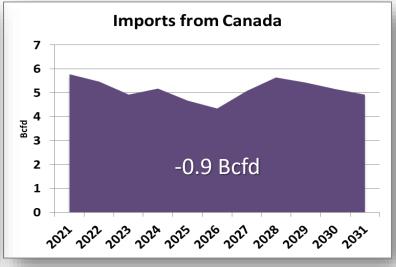


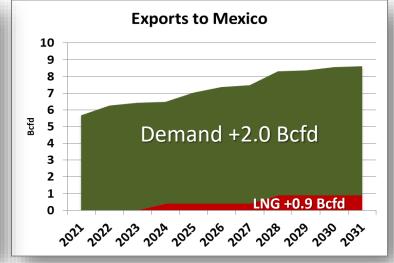
Continued supply increases

North America is a net exporter

More Gas-fired generation








Residential & Industrial growth

Flat Canadian Exports to U.S.

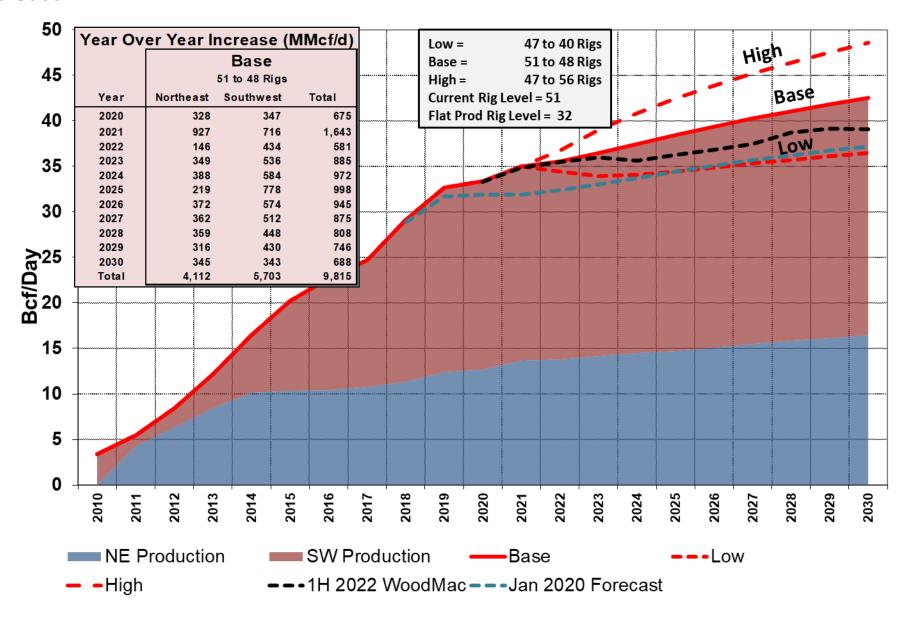
More U.S. Exports to Mexico



APPALACHIAN BASIN WELLHEAD FORECAST



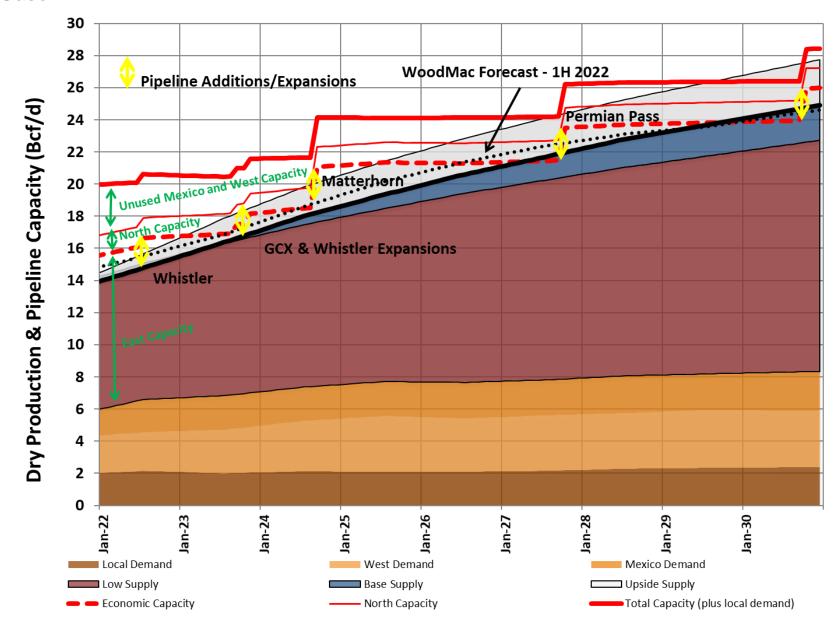
Q2 2022 Base Case



PERMIAN BASIN INFRASTRUCTURE FORECAST



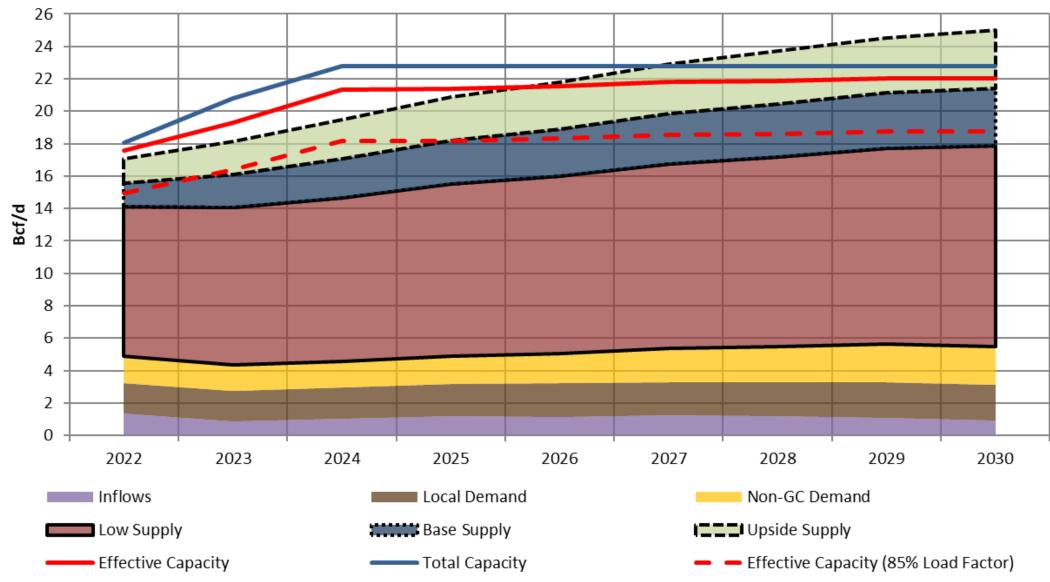
Q2 2022 Base Case



HAYNESVILLE INFRASTRUCTURE FORECAST



Q2 2022 Base Case



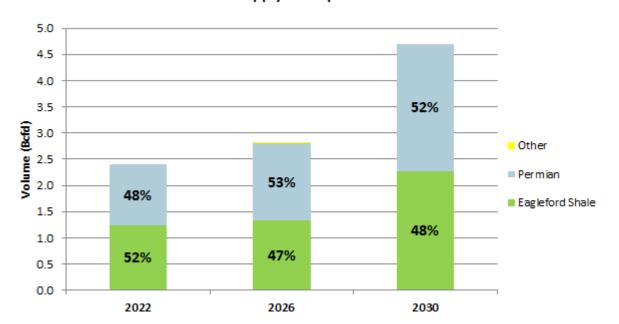
SUPPLY TO LNG EXPORT LOCATIONS



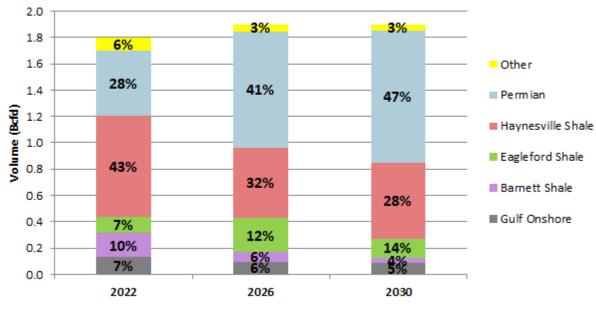
Permian is a dominant source of supply to Corpus Christi and eventually Freeport. Pipeline capacity expansions and new builds from the Permian enable Permian gas to reach some LNG exports in the LA region as well.

Haynesville is the dominant supply source to LNG export facilities in the LA region and a significant source for the HSC region. Pipeline capacity from the Haynesville is being expanded and constructed to reach these facilities.

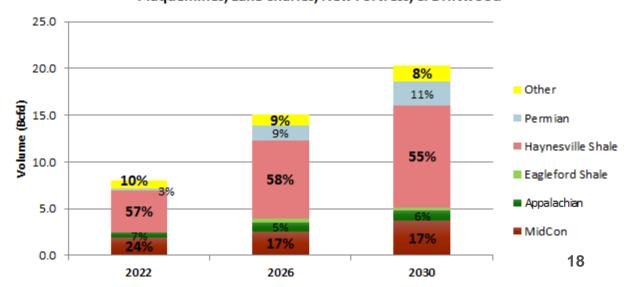
Sources of Supply to Corpus Christi & Rio Grande



Sources of Supply to Freeport



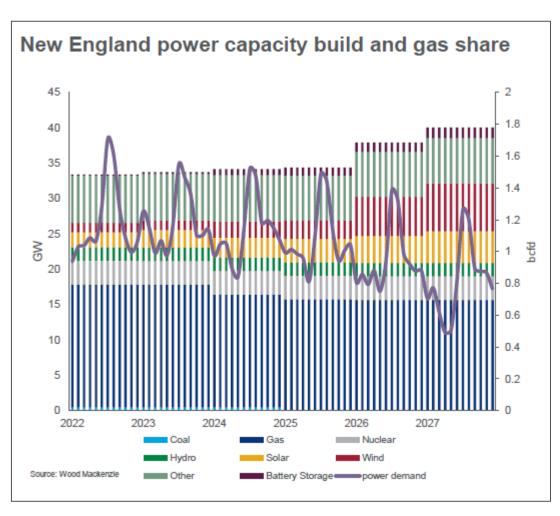
Sources of Supply to Sabine, Cameron, Calcasieu, Golden Pass, Plaquemines, Lake Charles, New Fortress, & Driftwood

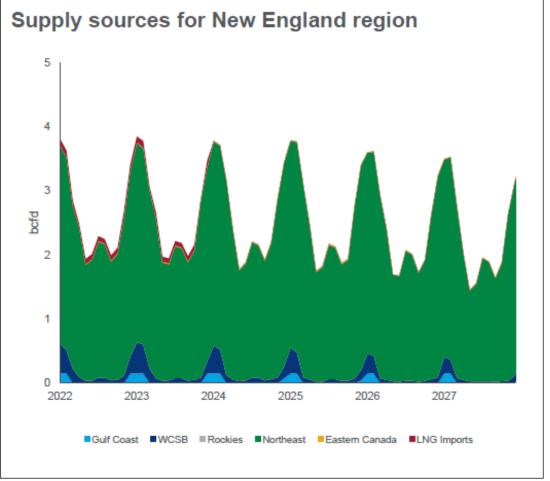


NEW ENGLAND SUPPLY / DEMAND BALANCE



Source: WoodMac



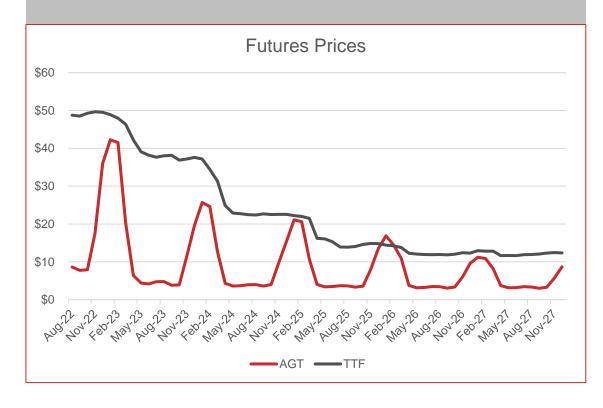


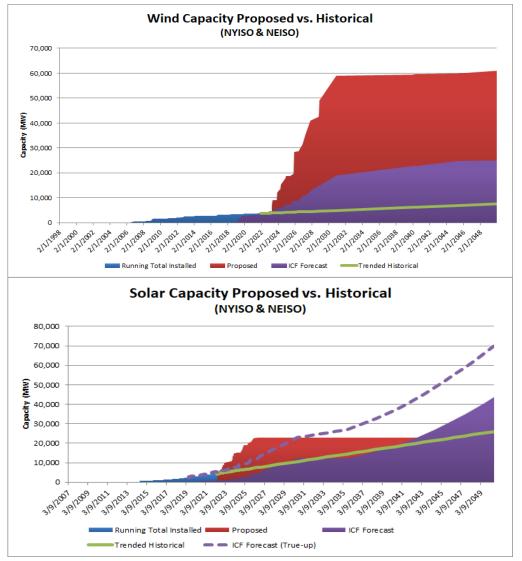
NEW ENGLAND OUTLOOK



Current Winter Outlook

- Prices heavily influenced by global LNG prices
- Distillate stocks for dual fuel generation are lower than normal Future
- Prices ease as LNG supply/demand picture rebalances
- Renewables penetration lessens need for LNG cargoes but when?







Delivering Energy to Improve Lives

25 YEARS 1997-2022

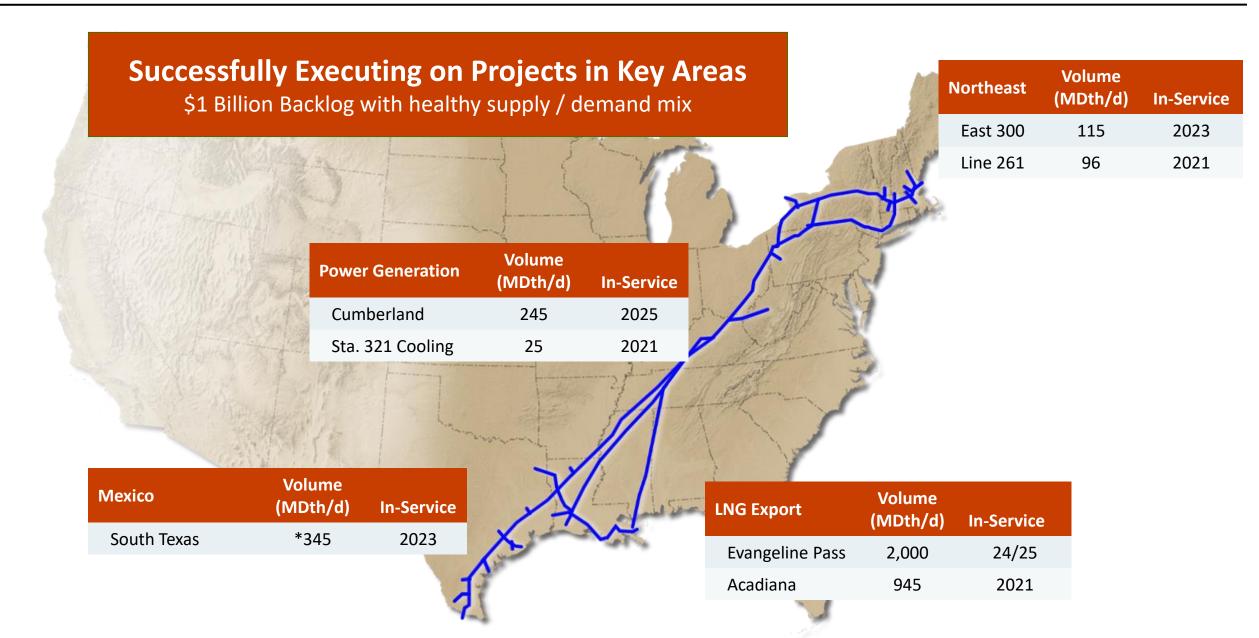
BUSINESS DEVELOPMENT UPDATE

PRESTON TROUTMAN
DIRECTOR – BUSINESS DEVELOPMENT

ANNOUNCED CAPITAL PROJECTS

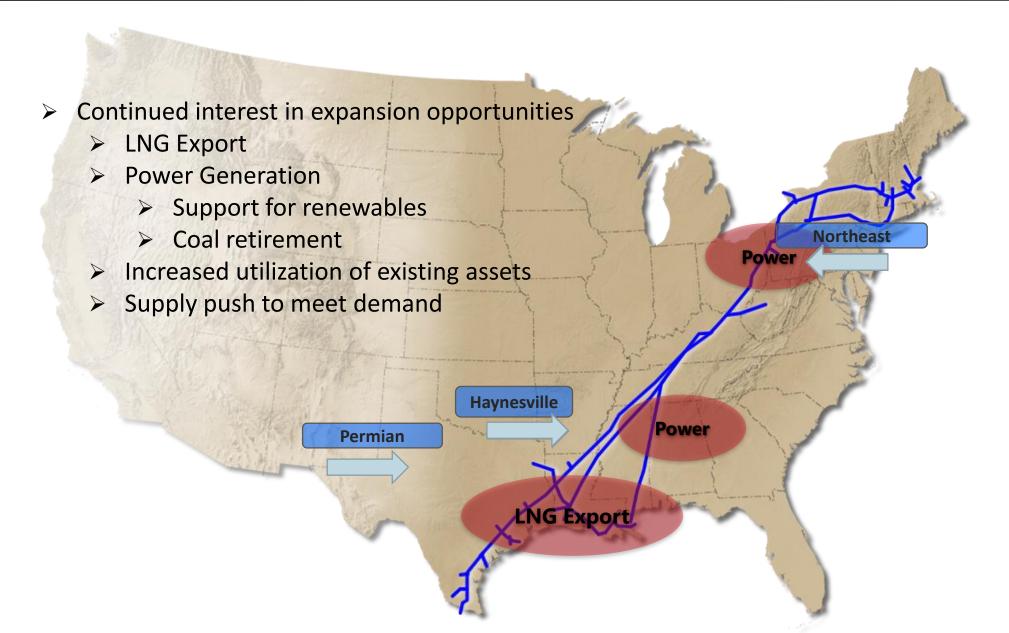


25 YEARS 1997-2022



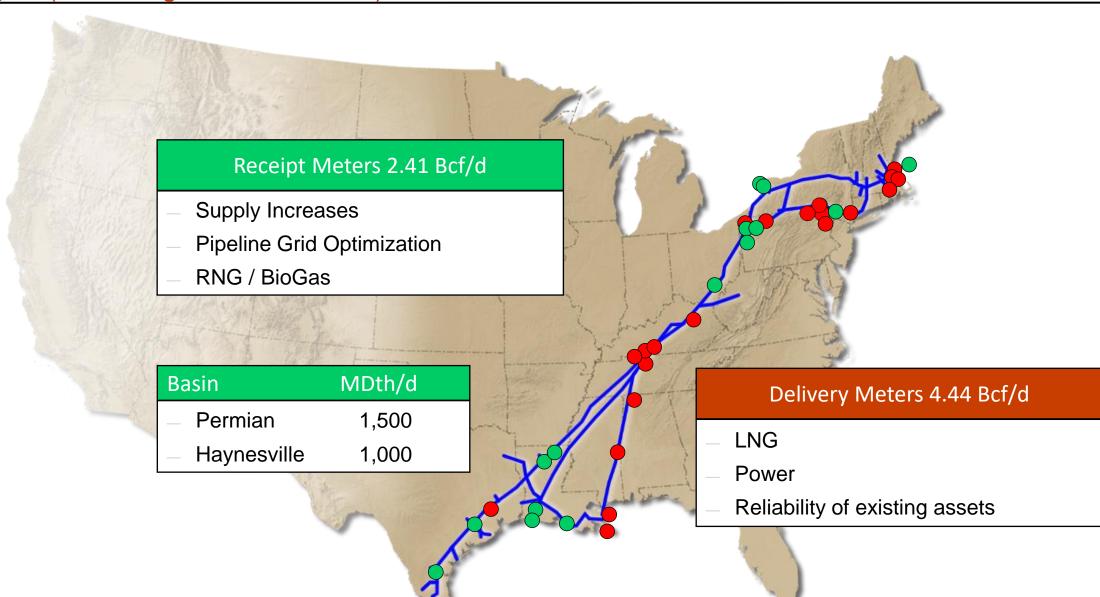
HIGH LEVELS OF INTEREST







25 YEARS 1997-2022





Delivering Energy to Improve Lives

25 YEARS 1997-2022

OPERATIONS UPDATE

ROB PERKINS VICE PRESIDENT – GAS CONTROL

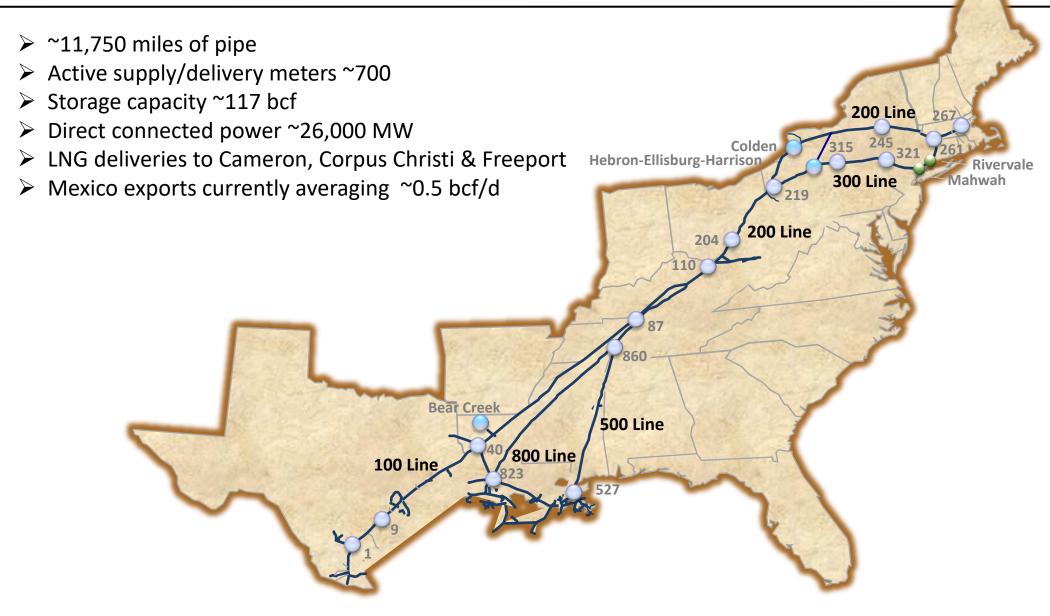
TGP SYSTEM UPDATE



- System wide flows and throughput
- Winter Review
- Summer update
- Operations expectations

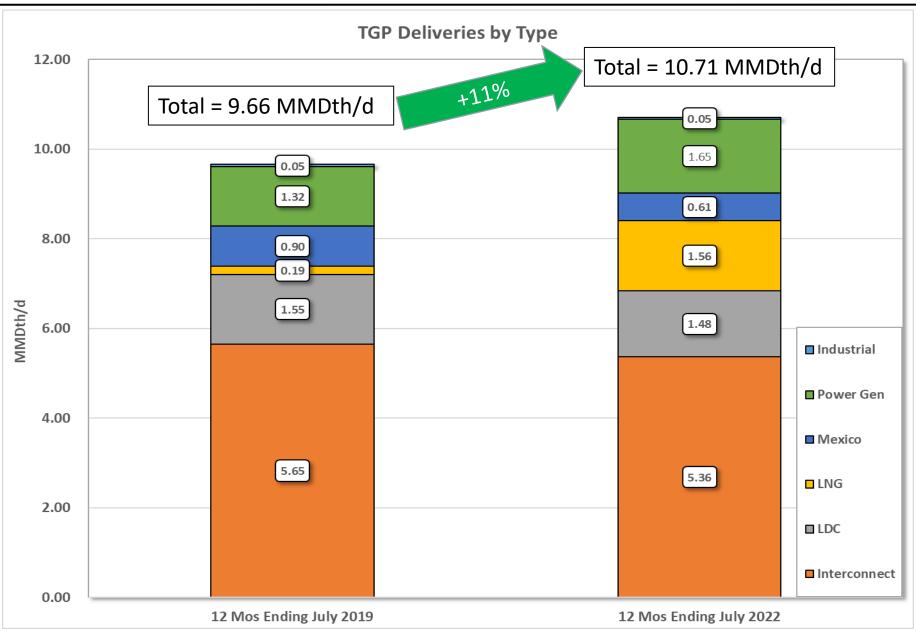
TGP SYSTEM UPDATE





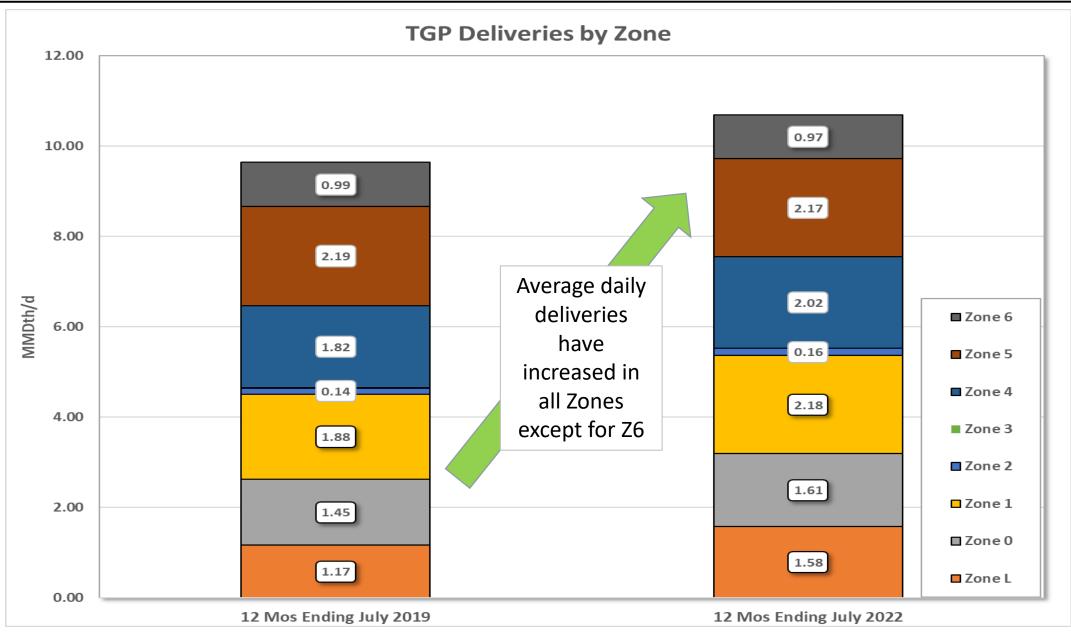
TGP SYSTEM UPDATE – DELIVERIES BY TYPE





TGP SYSTEM UPDATE – DELIVERIES BY ZONE



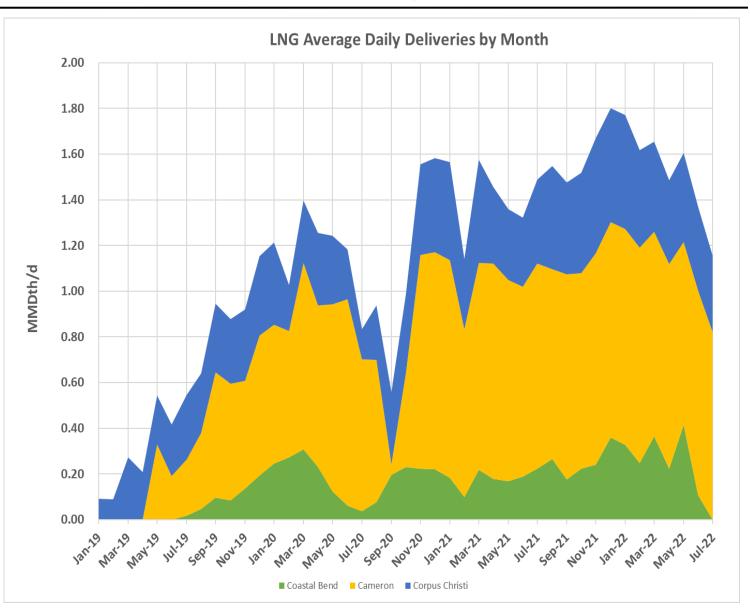


TGP SYSTEM UPDATE – LNG DELIVERIES



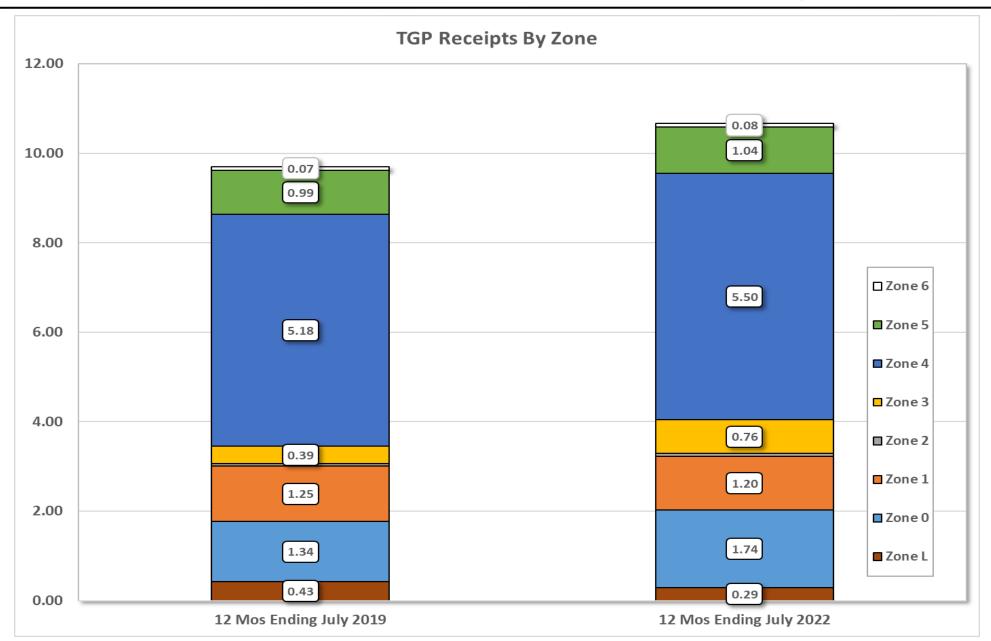
25 YEARS

- Deliveries to LNG terminals have increased to over 1.5 MMDth/d on average YTD in 2022
- Peak month was December 2021 with an average just over 1.8 MMDth/d
- LNG demand was 23.6% of all TGP deliveries in 2021 making it the second highest sector overall
 - Power Gen was 23.7% and LDC was 23.2%

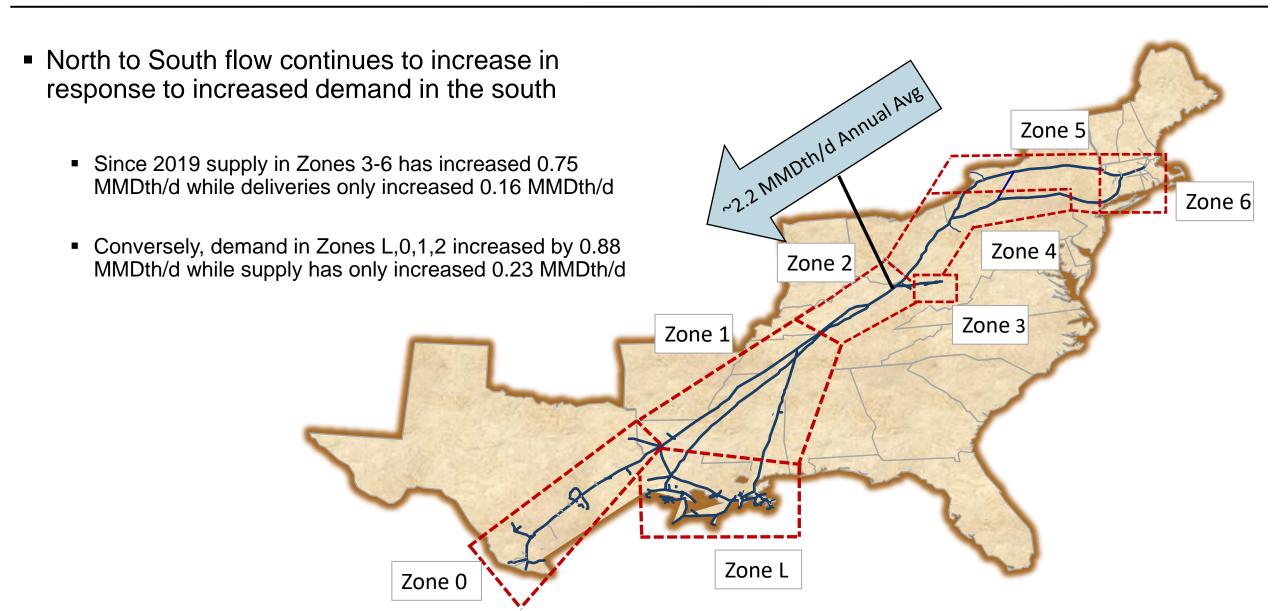


TGP SYSTEM UPDATE – SUPPLY BY ZONE



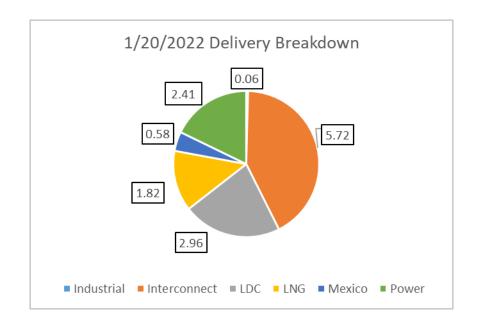


TGP SYSTEM UPDATE



Overview

- Strong winter demand once again
 - 7 out of the top-10 all-time system peak delivery days occurred this past winter
 - All sectors were flat or up except for deliveries to Mexico
- System-wide throughput increased 3% compared to previous winter
- System Wide Peak Day was ~13.55 MMDth on January 20, 2022
- Power Plant Peak Day was ~2.46 MMDth/d on January 21, 2022



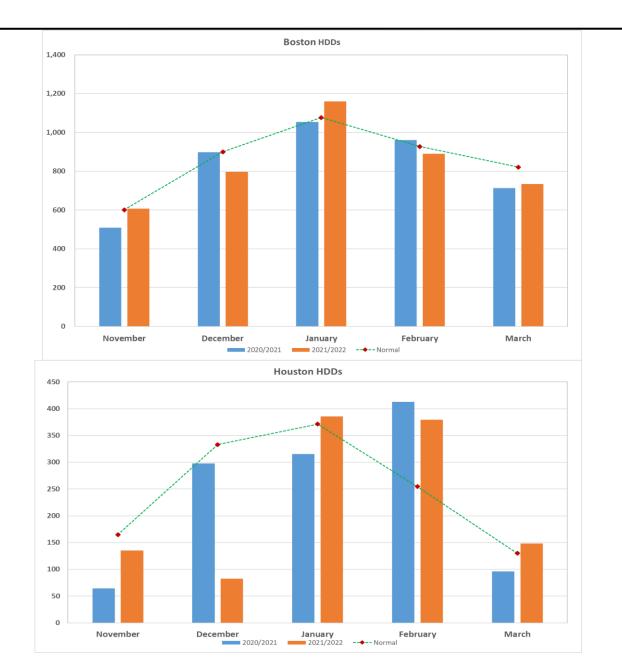
Supply

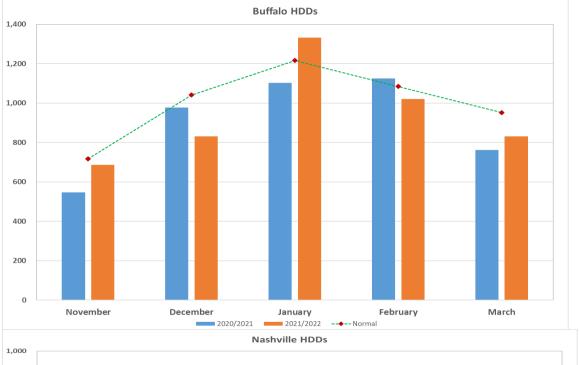
- Supply in Zone 4 continued to provide 50% of total system supply this past winter (>5.6 MMDth/d)
- Storage withdrawals averaged 0.56 MMDth/d with a peak of 1.56 MMDth
- Dracut/Distrigas continues to be key supply for Zone 6 during winter peaks

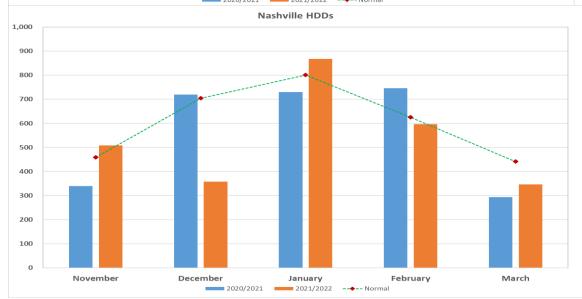
Operational Challenges

WINTER REVIEW – WEATHER DATA









WINTER REVIEW – DELIVERIES BY TYPE

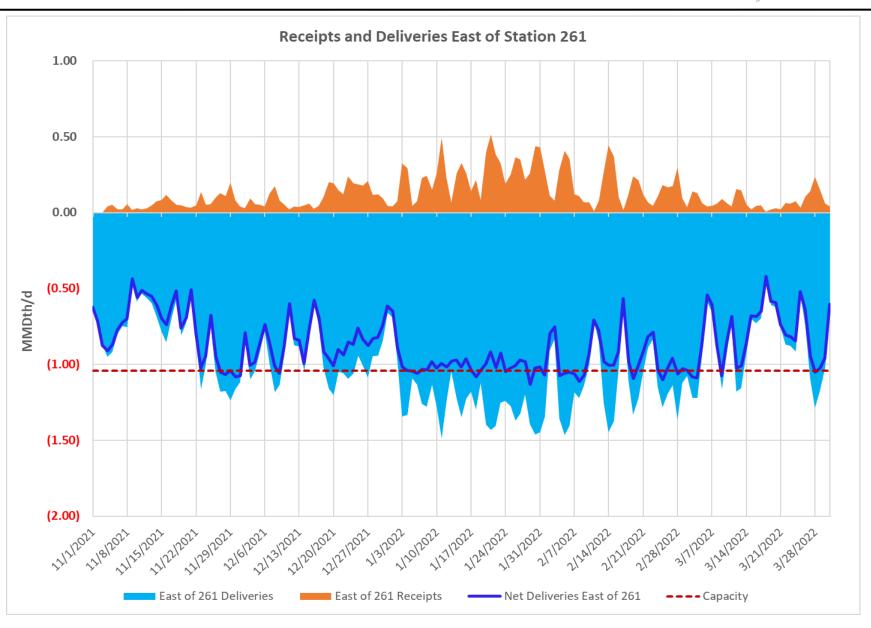


	2019-2020	2020-2021	2021-2022	<u>Change</u>
LDC	2,030	2,092	2,089	-
Power	1,286	1,390	1,558	+12%
Interconnects	5,496	5,347	5,593	+5%
Mexico	890	807	565	-30%
LNG	1,145	1,490	1,705	+14%
Industrial	47	50	50	-
TOTAL	10,894	11,177	11,559	+3%

WINTER REVIEW – EAST OF STATION 261



25 YEARS



Overview

- System-wide throughput through July up 3% to previous summer through July
- Significant maintenance review

Demand

- Strong demand across system
- Increases in all sectors except exports to Mexico (-35%) with Power (+22%) leading the way
- LNG demand averaging ~1.4 MMDth/d despite Freeport outage

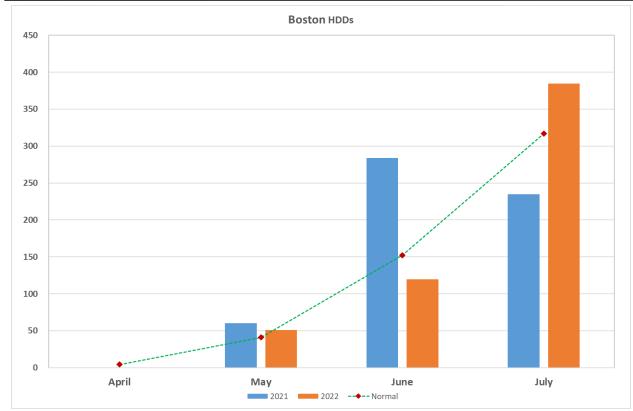
SUMMER REVIEW – APRIL THROUGH JULY KINDER MORGAN



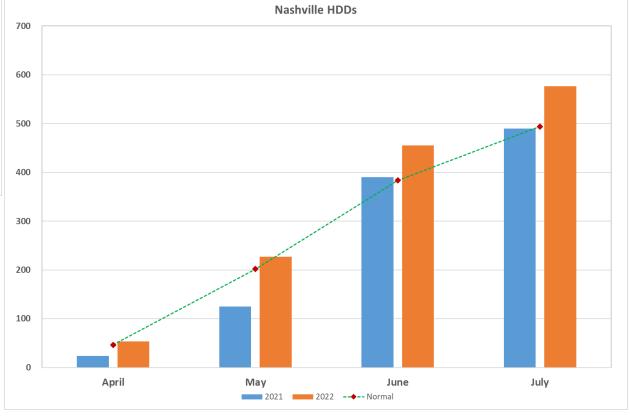
	<u>2020</u>	<u>2021</u>	<u>2022</u>	<u>Change</u>
LDC	1,099	1,060	1,079	+17%
Power	1,512	1,489	1,820	+22%
Interconnects	4,855	5,141	5,374	+5%
Mexico	783	846	550	-35%
LNG	1,127	1,407	1,422	+1%
Industrial	45	47	44	-1%
TOTAL	9,421	9,990	10,289	+3%

SUMMER REVIEW - WEATHER





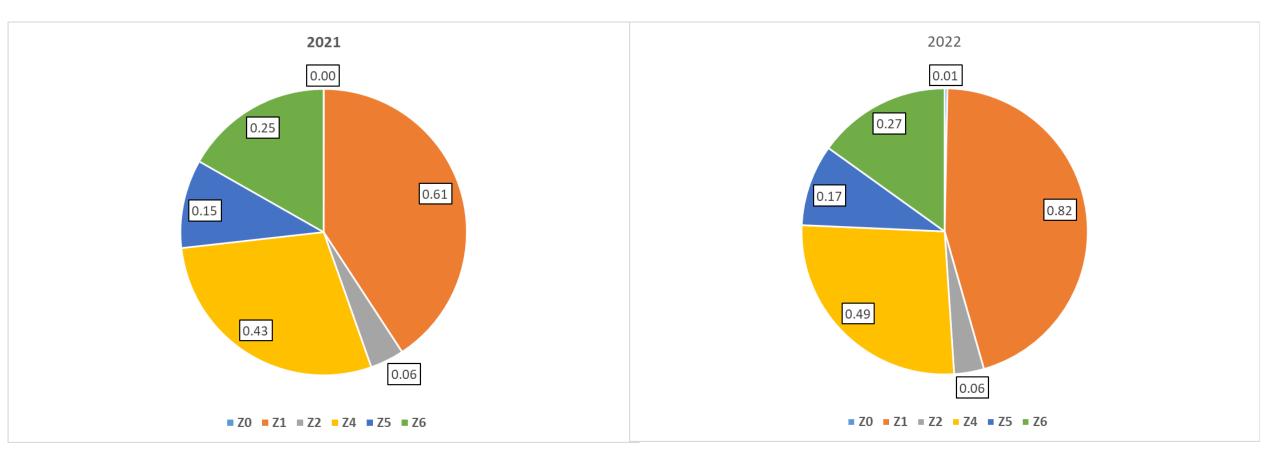
- Hot and dry summer across much of the system driving record power demand
 - 2022 power generation deliveries through July are 22% higher than 2021 and 27% higher than 5year average



SUMMER REVIEW – POWER DEMAND BY ZONE

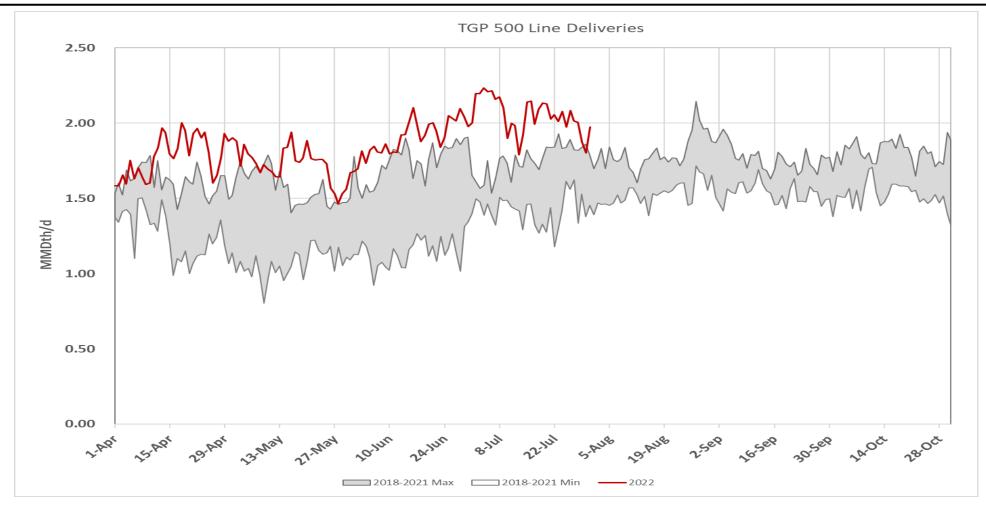


25 YEARS 1997-2022



Power demand has increased year-over-year across the system with Zone 1 leading the way (+0.2 MMDth/d)

SUMMER REVIEW



 Power demand coupled with Transco and SNG constraints has increased 500 Line utilization significantly in 2022

OPERATIONAL EXPECTATIONS



- Continued high utilization system wide
 - LNG demand increasing utilization with no seasonality aspect
 - Zone 6 East of Station 261 will continue at capacity during typical winters
 - 500 Line utilization will continue at high level until Transco and SNG constraints are resolved
 - Scheduling maintenance and outages continues to be challenging
 - Significant coordination effort to minimize customer impact
 - Multi-year analysis when scheduling known major outages
- Continued maintenance and integrity efforts ensure reliability
 - Significant integrity management emphasis
 - Reliability programs supported by internal MPS teams
 - Routine PHMSA required inspections and maintenance

Kinder Morgan provides energy transportation and storage services in a safe, efficient and environmentally responsible manner for the benefit of people, communities and businesses.



Delivering Energy to Improve Lives

25 YEARS 1997-2022

PANEL DISCUSSION

ERNESTO OCHOA - VICE PRESIDENT, COMMERCIAL (MODERATOR)

BEN CARRANZA – VICE PRESIDENT, REGULATORY ROB PERKINS – VICE PRESIDENT, GAS CONTROL PRESTON TROUTMAN – DIRECTOR, BUSINESS DEVELOPMENT MARK WILSON – DIRECTOR, ASSET OPTIMIZATION & MARKETING



Delivering Energy to Improve Lives

25 YEARS 1997-2022

CLOSING REMARKS

CAITLIN HARRIS

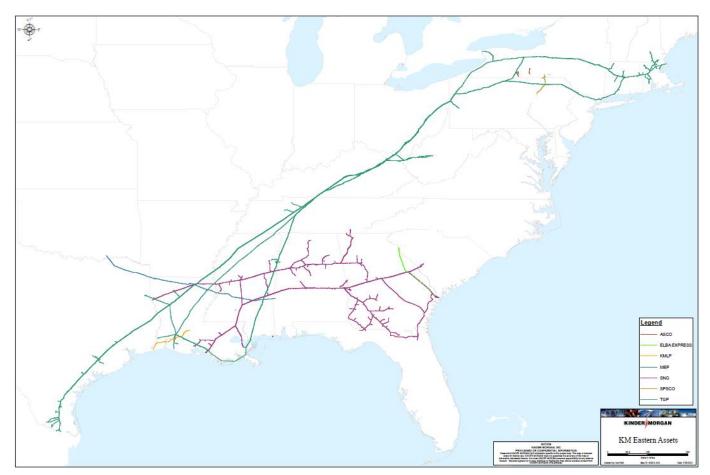
MANAGER – ASSET OPTIMIZATION

ASSET OPTIMIZATION COVERAGE



Bidroom After Hours Hotline – 713-420-4135

- Northern Pipelines
 - Kinder Morgan Louisiana Pipeline (KMLP)
 - Stagecoach
 - Tennessee Gas
- Southern Pipelines
 - Elba Express
 - Purchase/Sale
 - Midcontinent Express
 - Daily IT
 - Park & Loan
 - Short Term FT
 - Southern Natural
 - Park & Loan
 - Short Term FT



MARKETING & ASSET OPTIMIZATION



KINDER MORGAN

Ernesto Ochoa

Vice President Tennessee Gas Pipeline

Office: 713-420-1734 Cell: 713-206-3290 ernesto_ochoa@kindermorgan.com

KINDER MORGAN

Mark Wilson

Director - Commercial Tennessee Gas Pipeline

Office: 713-420-7205 Cell: 205-447-2589 mark_wilson@kindermorgan.com

KINDER MORGAN

Caitlin Harris

Manager - Commercial Tennessee Gas Pipeline

Office: 713-420-2915 Cell: 713-501-6732 caitlin harris@kindermorgan.com

KINDER MORGAN

Jim McCord

Account Director – Producer / North LDC Tennessee Gas Pipeline

Office: 713-420-5661 Cell: 832-655-4043 james_mccord@kindermorgan.com

KINDER MORGAN

Kevin Cofer

Account Manager – Asset Opt.
Tennessee Gas Pipeline/Stagecoach

Office: 713-420-7010 Cell: 713-416-4581 kevin_cofer@kindermorgan.com

KINDER MORGAN

Chris Lawson

Account Manager
Tennessee Gas Pipeline/Stagecoach

Office: 713-420-4521 Cell: 713-614-6989 christopher_lawson@kindermorgan.com

KINDER

Scott Minear

Account Manager – Asset Opt. Tennessee Gas Pipeline

Office: 713-420-5177 Cell: 281-369-9305 scott minear@kindermorgan.com

KINDER

Adrienne Reid

Account Manager – Producer / South LDC Tennessee Gas Pipeline

Office: 713-369-8413 Cell: 719-235-7105 adrienne_reid@kindermorgan.com

KINDER MORGAN

Britton Burr

Account Manager – Asset Opt. Tennessee Gas Pipeline

Office: 713-420-6838 Cell: 832-785-9470 britton_burr@kindermorgan.com

KINDER

Britton Durio

Account Manager – Asset Opt. Tennessee Gas Pipeline

Office: 713-420-4205 Cell: 225-252-3020 britton_durio@kindermorgan.com

KINDERSMORGAN

Bethany Gielecki

Account Manager – Asset Opt. Tennessee Gas Pipeline

Office: 713-420-6118
Cell: 262-751-1494
bethany_gielecki@kindermorgan.com

KINDER

Greg Pollard

Account Manager – Asset Opt.
Tennessee Gas Pipeline/MEP/SNG

Office: 713-420-7149 Cell: 281-825-1700 gregory_pollard@kindermorgan.com

ACCOUNT SERVICES

KINDER MORGAN

Ruth Hearn

Director – Account Services Tennessee Gas Pipeline

Office: 713-420-3881 ruth_hearn@kindermorgan.com

KINDER MORGAN

David Chamness

Manager Tennessee Gas Pipeline

Office: 713-420-7205 David_Chamness@kindermorgan.com

KINDER MORGAN

Naga Surapareddy

Manager Tennessee Gas Pipeline

Office: 713-420-7680 Naga_Surapareddy@kindermorgan.com

KINDER MORGAN

Aaron O'Reilly

Associate-Commercial Tennessee Gas Pipeline

Office: 713-420-2418 aaron_o'reilly@kindermorgan.com

KINDER MORGAN

Nicole Overman

Analyst Tennessee Gas Pipeline

Office: 713-420-2428 nicole_overman@kindermorgan.com

KINDER

Annie Schroeder

Analyst Tennessee Gas Pipeline

Office: 713-369-8799 annie_schroder@kindermorgan.com

BUSINESS DEVELOPMENT



KINDER MORGAN

Greg Ruben

Vice President Business Development

Office: 719-520-4870 gregory_ruben@kindermorgan.com

KINDER MORGAN

Preston Troutman

Director Business Development

Office: 713-420-3022 preston_troutman@kindermorgan.com

KINDER

Jason Connelly

Director Business Development

Office: 713-420-2446 jason_connelly@kindermorgan.com

KINDER

Andoni Vossos

Manager Business Development

Office: 713-420-2054 andoni_vossos@kindermorgan.com

KINDER MORGAN

Rob Perkins

VP – Gas Control Tennessee Gas Pipeline/Stagecoach

Office: 713-369-9311 rob_perkins@kindermorgan.com

KINDER MORGAN

Layne Sanders

Director – Gas Control Tennessee Gas Pipeline/Stagecoach

Office: 713-420-5024 layne_sanders@kindermorgan.com

KINDER MORGAN

Ganesh Venkateshan

Manager – Gas Control Tennessee Gas Pipeline/Stagecoach

Office: 713-420-2099 ganesh venkateshan@kindermorgan.com

24 Hour & Emergency – 800-231-2800

KINDER MORGAN

Gina Mabry

Director
Pipeline Scheduling

Office: 713-420-3685 gina_mabry@kindermorgan.com

KINDER

Adam Harris

Manager – Scheduling Tennessee Gas Pipeline/Stagecoach

Office: 713-420-2672 adam_harris@kindermorgan.com

KINDER

Cathy Soape

Manager – Scheduling Tennessee Gas Pipeline/Stagecoach

Office: 713-420-3814 cathy_soape@kindermorgan.com

KINDER

Katie Cornutt

Manager - Scheduling Southern Natural Gas

Office: 713-420-5648 Katlynn_cornutt@kindermorgan.com

24 Hour Scheduling Hotline – **713-420-4999**